Panasonic ideas for life

PT-LB50NTU Micro Portable Wireless XGA LCD Projector

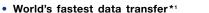
Micro Portable XGA LCD Projector

T-LB50SU

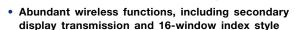


The World's Fastest **Wireless Transmission Projectors**

Easy wireless projection (PT-LB50NTU)







Daylight

· Simple, user-friendly settings

Daylight View 2 technology

- Looks max. 50% brighter*3
- · Vivid colors in a bright room
- Auto operation with ambient light sensor (ALS)

High power and portability

- · Bright 2,000 lumens
- Ultra-lightweight: 4.0 lbs/4.2 lbs (1.8 kg/1.9 kg)*4
- Slim and compact design: 2-1/4" (57-mm) thickness*5

Quick operation

- · 2-second speed start
- Auto search
- Real-time keystone correction
- Operation assistance
- Direct power off
- *1 As of February 7, 2006, according to our own evaluation of wireless transmission from PC to projector. Wireless projection function is featured on the PT-LB50NTU only.
 *2 Content and DVDs set with DRM (Digital Rights Management) cannot be transmitted.
 *3 Comparison with Daylight View 2 turned On and Off, using an 80-inch screen and ordinary meeting room lighting of 400 lux. (Projector: PT-LB50NTU, screen gain: 2.6)
 *4 Al Ibs/1.8 kg for the PT-LB50U and PT-LB50SU; 4.2 lbs/1.9 kg for the PT-LB50NTU.
 *5 Legs and protrudings not included.

- PT-LB20NTU
- Transmission will be slower than transmission with a computer that has the software installed Miss certain functions may not be available.

 With Wireless Manager ME 3.0, you can use the projector screen as a secondary monitor for the
- PC. In this setup, Microsoft® PowerPoint® must be set to "Show Presented



There are no cables to connect, so projector setup is quick and easy, and you have full layout flexibility. Wireless Manager ME 3.0 software (provided) increases transmission speed by five times compared to our previous model*6. You get fast, smooth, stress-free transmission even with large video files*2. You can copy Wireless Manager to a memory card and take it with you on a trip. This lets you enjoy wireless transmission even at presentation sites where the computer doesn't have the software*7.

Wireless Prompter (Secondary Display) Function

This allows transmission of content other than what's displayed on your PC. For example, you can display text documents on your PC screen while projecting slide from your Microsoft® PowerPoint® presentation*8. You get a host of other convenient wireless transmission functions too, such as area-specified transmission and a multi-live mode for simultaneous display of up to 16 PCs.

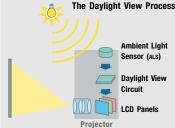


Daylight View 2

338 m

A built-in sensor measures the ambient light, and the halftone colors and brightness level are adjusted accordingly in real time. Viewing brightness is increased up to 150%*3.







Specifications -

Power supply 100-240 V AC, 50/60 Hz **Power consumption** 240 W (Approx. 2 W in standby mode with fan stopped) LCD panel 4:3 aspect ratio, micro lens array Panel size 0.6" (15.24 mm) diagonal Display method Transparent LCD panel (x 3, R/G/B)

Drive method Active matrix

Pixels

PT-LB50NTU/LB50U

786,432 (1,024 x 768) x 3, total of 2,359,296 pixels PT-LB50SU 480,000 (800 x 600) x 3, total of 1,440,000 pixels

Pixel configuration Stripe

Lens Manual zoom (1:1-1:1.2), manual

focus, F 1.6-1.9, f 18.8-22.6 mm 165 W UHM™ lamp Lamp

Full color (16,777,216 colors) Colors

Brightness 2,000 lumens Uniformity 85%

400:1*1 (full on/full off) Contrast

Scanning frequency

Horizontal: 15-91 kHz, RGB Vertical: 50-85 Hz

YP_BP_R 480i (525i): fn 15.75 kHz; fv 60 Hz 576i (625i): fн 15.63 kHz; fv 50 Hz 480р (525р): fн 31.5 kHz; fv 60 Hz

576р (625р): fн 31.25 kHz; fv 50 Hz 720p (750p): fn 45 kHz; fv 60 Hz 1080i (1125i): fn 33.75 kHz;

fv 60 Hz

1080i (1125i): fn 28.125 kHz;

fv 50Hz

NTSC, NTSC4.43, PAL-M, PAL60: S-Video/Video

fH 15.75 kHz; fv 60 Hz PAL, SECAM, PAL-N: fH 15.63 kHz;

fv 50 Hz

Projection size 33-300 inches/838-7,620 mm

diagonally

Throw distance

PT-LB50NTU/LB50U 3'7"-36'5" (1.1 m-11.1 m) PT-LB50SU 3'7"-35'9" (1.1 m-10.9 m)

6:1 (fixed) Optical axis shift **Keystone correction range**

Vertical: ±30°

On-screen menu

17 languages: English, French, German, Spanish, Italian, Korean, Russian, Chinese, Japanese, Swedish, Norwegian, Danish, Portuguese, Polish, Hungarian,

Czech, and Thai Front/rear ceiling/desk (menu selection)

Built-in speakers 1-9/16" x 25/32" (4 x 2 cm) x 1 (oval), 1.0 W (monaural) output

Terminals PC 1 IN

Installation

RGB signal

R, G, B: 0.7 Vp-p, 75 ohms, Sync on green: 1.0 Vp-p, 75 ohms HD/SYNC, VD: TTL (positive/negative

polarity compatible)

D-sub HD 15-pin x 1

YP_BP_R signal Y: 1.0 Vp-p (including sync signal), 75 ohms; PB, PR: 0.7 Vp-p, 75 ohms PC 2 IN/PC 1 OUT D-sub HD 15-pin x 1 (input/output

selectable using on-screen menu) **RGB** signal R, G, B: 0.7 Vp-p, 75 ohms, Sync on green: 1.0 Vp-p, 75 ohms HD/SYNC, VD: TTL (positive/negative

polarity compatible) Y: 1.0 Vp-p (including sync signal),

75 ohms; PB, PR: 0.7 Vp-p, 75 ohms RCA pin x 1, 1.0 Vp-p, 75 ohms VIDEO IN S-VIDEO IN

Mini DIN 4-pin x 1, Y: 1.0 Vp-p, C: 0.286 Vp-p, 75 ohms ΔΙΙΝΙΟ ΙΝ RCA (L, R) x 1, 0.5 Vrms

(for VIDEO/S-VIDEO) PC AUDIO IN M3 (L, R) x 1, 0.5 Vrms AUDIO OUT M3 (L, R) x 1, 0-2.0 Vrms

(variable) SERIAL Mini DIN 8-pin x 1 (RS-232C)

Power cord length 6'7" (2 m) Cabinet material Moulded material (ABS/PC)

Dimensions (W x H x D)

YP_BP_R signal

11-11/16" x 2-1/4" x 8-1/4" (297 x 57 x 210 mm)

4.2 lbs. (1.9 kg)

Weight

PT-LB50NTU PT-LB50U/LB50SU 4.0 lbs. (1.8 kg)

Operating environment Temperature

32°-104°F (0°-40°C) Humidity 20%-80% (no condensation) **Remote Control Unit**

Power supply 3 V DC (button battery x 1) Operation range*2 Approx. 23 feet (7 m) when operated from directly in front of the sig-

nal receptor

Dimensions (W x H x D)

2-1/16" x 4-27/32" x 13/16" (52 x 123 x 21 mm)

2.6 ozs. (74 g) (including batteries) Weight

Wireless LAN (PT-LB50NTU)

Standard IEEE802.11b/g

Modulation

IEEE802.11b Direct sequence spread spectrum

(DS-SS) system

IEEE802.11g Orthogonal frequency division multi-

plex (OFDM) system

Transmission system

IEEE802.11b CCK (11/5.5 Mbps), DQPSK (2 Mbps), DBPSK (1 Mbps) IEEE802.11g 64-QAM (54/48 Mbps), 16-QAM (36/24 Mbps), QPSK (18/12 Mbps),

BPSK (9/6 Mbps)

Transmission speed

IEEE 802.11b 11 Mbps, 5.5 Mbps, 2 Mbps, 1 Mbps 54 Mbps, 48 Mbps, 36 Mbps, IEEE 802.11g

24 Mbps, 18 Mbps, 12 Mbps, 9 Mbps, 6 Mbps

Approx. 98'5" (30 m) 2,412 MHz-2,462 MHz Operation range*2 Frequency range

Channels 1-11 ch

Supplied Accessories

Power cord

· Wireless remote control

· Batteries for remote control

VGA cable

· Carrying bag

Wireless Manager ME 3.0 (CD-ROM)*3

Ontional Accessories

ET-LAB50 Replacement lamp unit FT-PKB50 Ceiling mount bracket

FT-RM300 Full-function wireless remote control Serial adapter (DIN 8-pin/D-sub 9-pin) ET-ADSER

*2: Operation range differs depending on the environment. *3: For the PT-LB50NTU only.

Notes on use

- The projector uses a high-voltage mercury lamp that contains high internal pressure. This lamp may break, emitting a large sound, or fail to illuminate, due to impact or extended use. The length of time that it takes for the lamp to break or fail to illuminate varies greatly depending on individual lamp characteristics and

- usage conditions.

 The brightness of the lamp will gradually decrease with use.

 The lamp, LCD panel, polarizing plate, and polarizing beam splitter (PBS) are consumable parts. These parts may need to be replaced during the guarantee period if the projector is used for six or more hours per day.

 The replacement cycle of the LCD panel, polarizing plate, and polarizing beam splitter (PBS) will be short-ened if the projector is subjected to continuous use for six or more hours. Likewise, the replacement cycle of the lamp will be short-ened if the projector is subjected to continuous use for six or more hours. continuous use for 10 or more hours.
- Interruptions may occur in the wireless connection due to signal interference or PC conditions.

To use wireless functions, a PC is required that meets the conditions given below:

OS: Microsoft® Windows® 2000 Professional, Windows® XP Professional, Windows®

CPU: Pentium® III or higher, or other compatible processor (1 GHz or higher is recom-

mended). 256 MB or more Memory: Free hard disk

CD-ROM drive:

space:
60 MB or more
CD-ROM drive or DVD drive
IEEE 802.11b/g compatible (built-in wireless LAN system or external IEEE 802.11b/g LAN card must be installed and running normally.) However, some
IEEE 802.11g/b wireless LAN may not allow connection to the projector.
Internet Explorer 6.0 or later, Netscape Communicator 7.0 or later
DirectX® 8.1b or later must be installed. Web browser: Direct X:

Operation is not guaranteed for all computers that meet the above conditions

Panasonic



Weights and dimensions shown are approximate. Specifications are subject to change without notice. Product availability differs depending on region and country. This product may be subject to export control regulations. UHM is a trademark of Matsushita Electric Industrial Co., Ltd. VGA and XGA are trademarks of International Business Machines Corporation. Windows and PowerPoint are either registered trademarks or trademarks of Microsoft Corporation in the United States and/or other countries. All other trademarks are the property of their respective trademark owners. Projection images simulated.